

Cue Energy Resources Limited

Level 21 114 William Street Melbourne Victoria 3000 Australia

Telephone: (03) 9670 8668 Facsimile: (03) 9670 8661 Email: mail@cuenrg.com.au Website: www.cuenrg.com.au

- TO : Company Announcements Office 10th Floor 20 Bond Street Sydney NSW 2000
- DATE : 12 November 2009

PAGES (including this page):33

FROM : Andrew Knox

RE : CEO Presentation – Annual General Meeting 12 November 2009

Attached please find Cue Energy Resources Limited's release with respect to the above mentioned.

Yours faithfully

Andrew M Knox Public Officer



## **Cue Energy Resources Limited**

## **CEO PRESENTATION**

ANNUAL GENERAL MEETING 12 NOVEMBER 2009



### **DISCLAIMER & IMPORTANT NOTICE**

Various statements in this document constitute statements relating to intentions, future acts and events. Such statements are generally classified as forward looking statements and involve known risks, expectations, uncertainties and other important factors that could cause those future acts, events and circumstances to differ from the way or manner in which they are expressly or impliedly portrayed herein.

Some of the more important of these risks, expectations and uncertainties are pricing and production levels from the properties in which the Company has interests, and the extent of the recoverable reserves at those properties. In addition, the Company has a number of exploration permits. Exploration for oil and gas is expensive, speculative and subject to a wide range of risks. Individual investors should consider these matters in light of their personal circumstances (including financial and taxation affairs) and seek professional advice from their accountant, lawyer or other professional adviser as to the suitability for them of an investment in the Company.



**CORPORATE UPDATE** 

## **CUE ENERGY STATISTICS**



**Cue Energy Resources Limited** 

### **20 Largest Shareholders**

	Shareholder	Ordinary Shares	Percentage Held
1	Todd Petroleum Mining Company Limited	163,103,314	23.55%
2	UOB Kay Hian Private Limited	115,596,671	16.69%
3	Octanex NL	43,656,168	6.30%
4	Todd Tasman Oil Ltd	25,920,000	3.74%
5	CIMB-GK Securities Pte Ltd	10,566,427	1.53%
6	Portfolio Securities Pty Ltd	10,737,130	1.44%
7	Berne No 132 Nominees Pty Ltd	11,318,397	1.63%
8	Mr Ernest Geoffrey Albers	10,994,743	1.59%
9	Mr Peter Neville Findlay	8,017,134	1.16%
10	Mr Colin MacEwan & Ms Bronwyn Beder	7,265,000	1.05%
11	ANZ Nominees Limited	4,310,266	0.62%
12	JP Morgan Nominees Australia Limited	3,968,602	0.57%
13	SCFI Pty Ltd	3,700,000	0.53%
14	Mr Neil Clifford Abbott & Gellert Ivanson Trustee	3,550,000	0.51%
15	Pressure Drop Pty Ltd	3,000,000	0.43%
16	National Nominees Limited	2,813,675	0.41%
17	Reviresco Nominees Pty Ltd	2,600,000	0.38%
18	Peter William Hall	2,500,000	0.36%
19	Bell Potter Securities	2,317,252	0.33%
20	Jilliby Pty Ltd	2,300,000	0.33%

#### Australian Registered Company

Shareholders	4,882
Listings	New Zealand/Australia /PNG
Ordinary Shares	692,694,718 Million
Top 20 Shareholders	447 Million (65%)
Top 2 Shareholde	rs
Todd Petroleum	27%
Singapore Petroleum	16.3%
Market Capitalisation	
@ A26 cents	A\$180 Million
Cash at 30 Sept 2009	A\$18.8 Million
Project Loan Facility	US\$20 Million
Employees	7



Cue Energy Resources Limited

## **DIRECTORS & EXECUTIVES**

#### Board

Richard Tweedie LL.B (NON EXECUTIVE CHAIRMAN)	MD Todd Energy NZ – 27% of shares
Leon Musca LL.B (NON EXECUTIVE DIRECTOR)	Lawyer - 1.8% of shares
Steven Koroknay (B Eng) (NON EXECUTIVE DIRECTOR) Executives	30 years experience Joined Cue 2009
Bob Coppin B Sc (Hons) (CHIEF EXECUTIVE OFFICER)	40 years experience, oil & gas Joined Cue 1994
Andrew Knox B Com (CHIEF FINANCIAL OFFICER)	24 years experience, oil & gas Joined Cue 1994
<b>Terry White</b> B Sc (Hons) (EXPLORATION MANAGER)	27 years experience, oil & gas Joined Cue 2008

... very experienced team

### **GROWTH PLAN**



### ... Australasian & SE Asian Focus

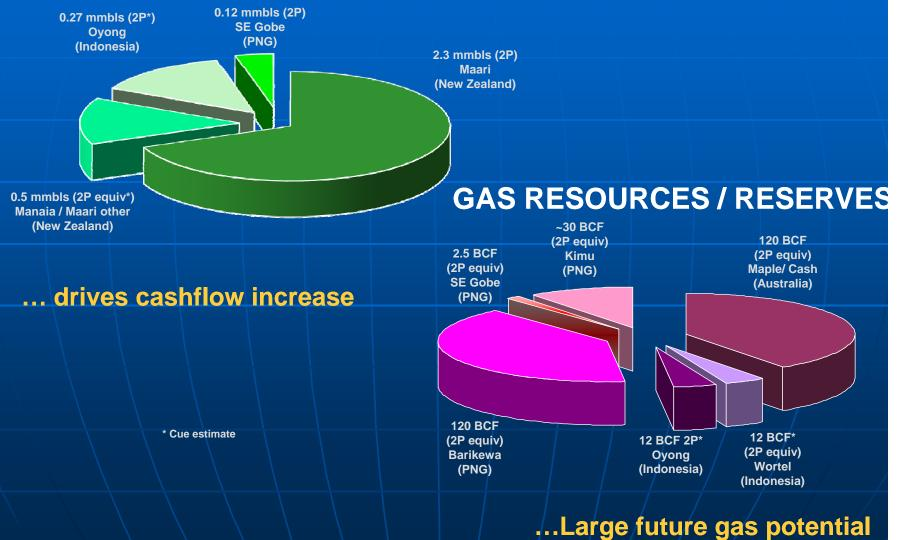
To develop a highly valued E & P company with market capitalization greater than A\$ 500 million

1. Indigenous Growth	EXPLORATION
	APPRAISAL
	DEVELOPMENT
	PRODUCTION
2. Acquisitions / Mergers	
	balanced portfolio



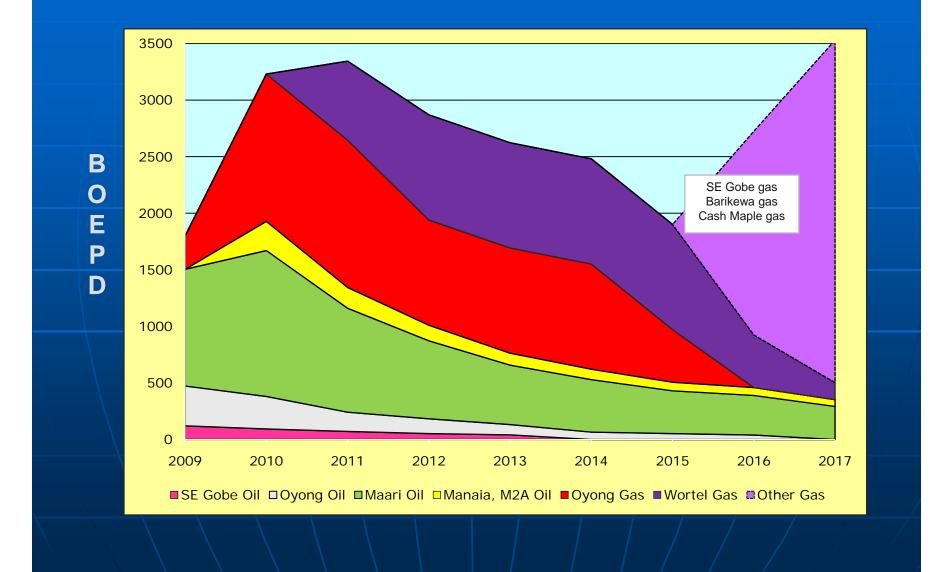
## **CUE HYDROCARBON INVENTORY**

### **OIL RESERVES / RESOURCES**





**NET PRODUCTION FORECAST** 

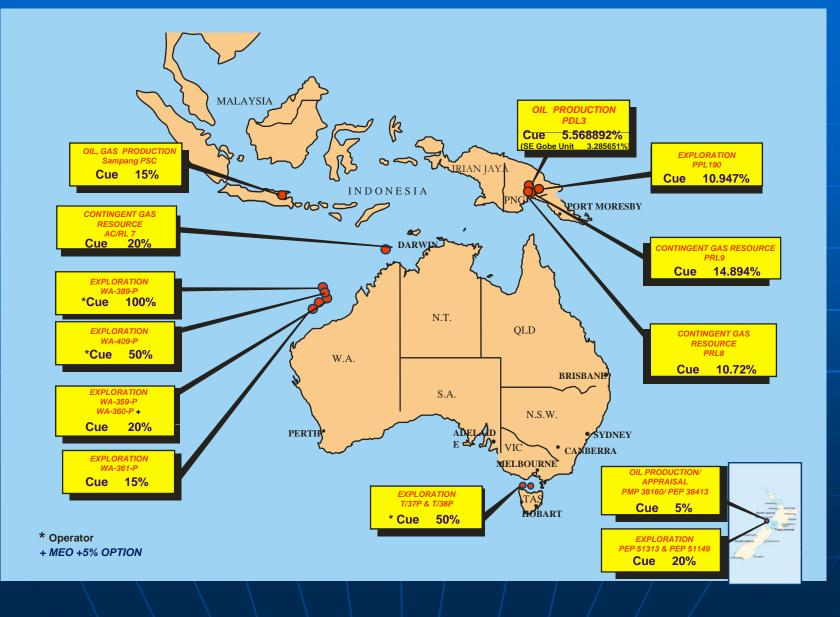


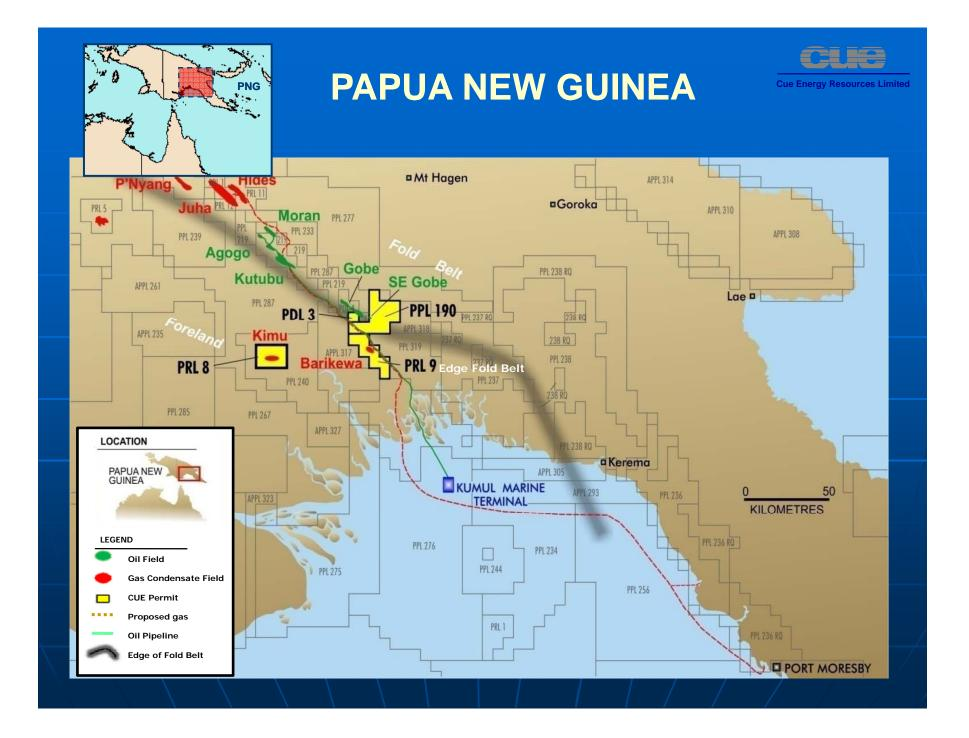


# **PROJECT UPDATES**

### **ASSET LOCATION MAP**

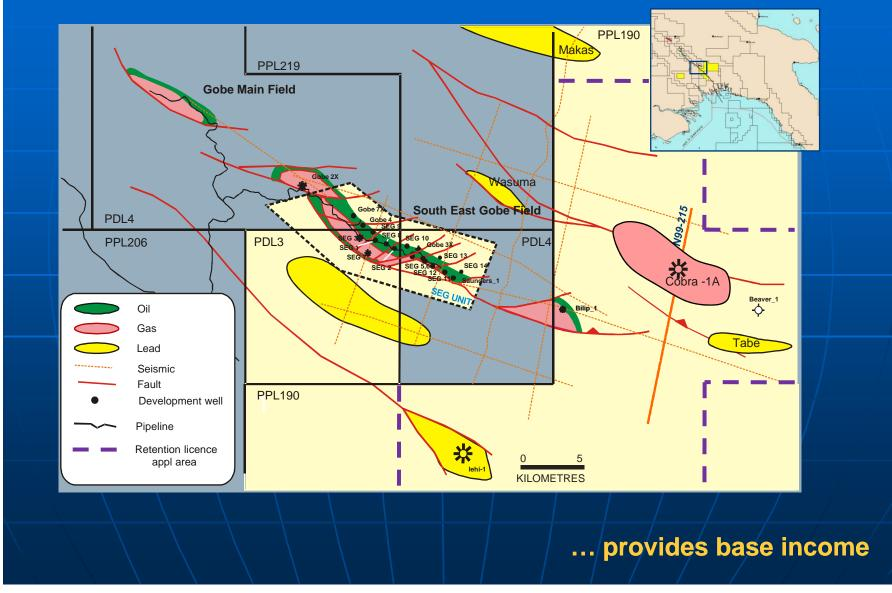






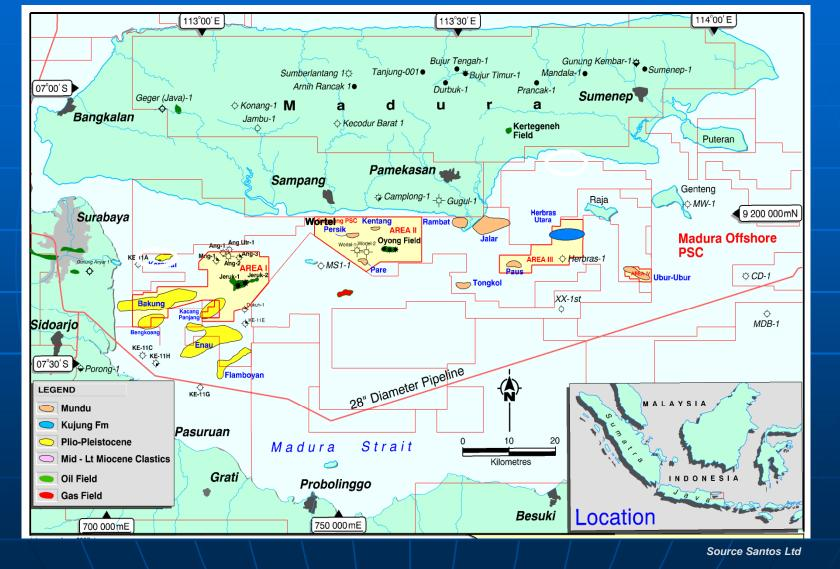


### PAPUA NEW GUINEA SOUTH EAST GOBE FIELD



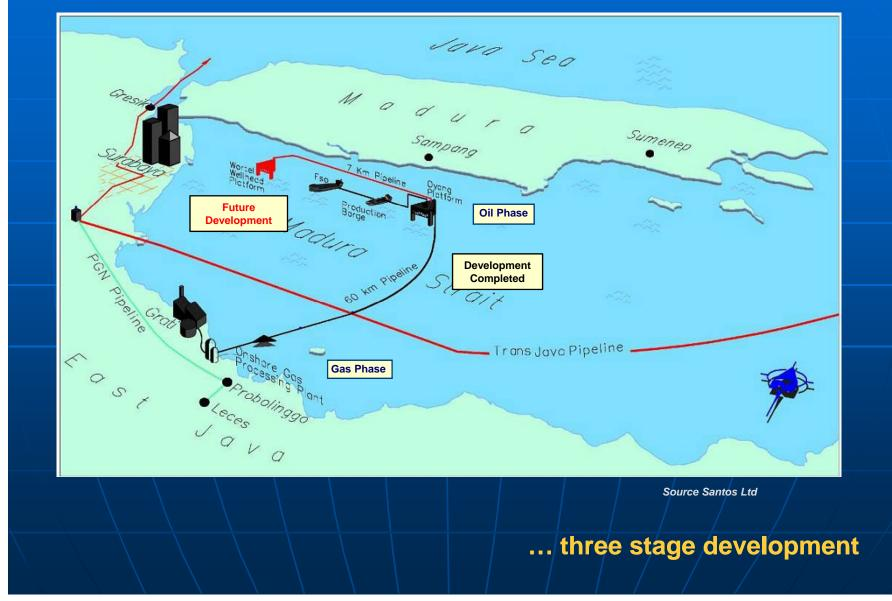


### **SAMPANG PSC – INDONESIA**





### **DEVELOPMENT CONCEPT**



### **OYONG DEVELOPMENT**



#### **OIL PHASE**

- First oil September 2007, 4Q 2009 3600 bopd gross
  - > 6 7 million barrels recoverable
  - 4 + million barrels produced

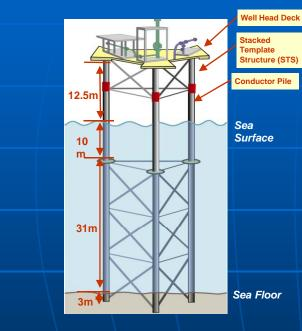
#### GAS PHASE

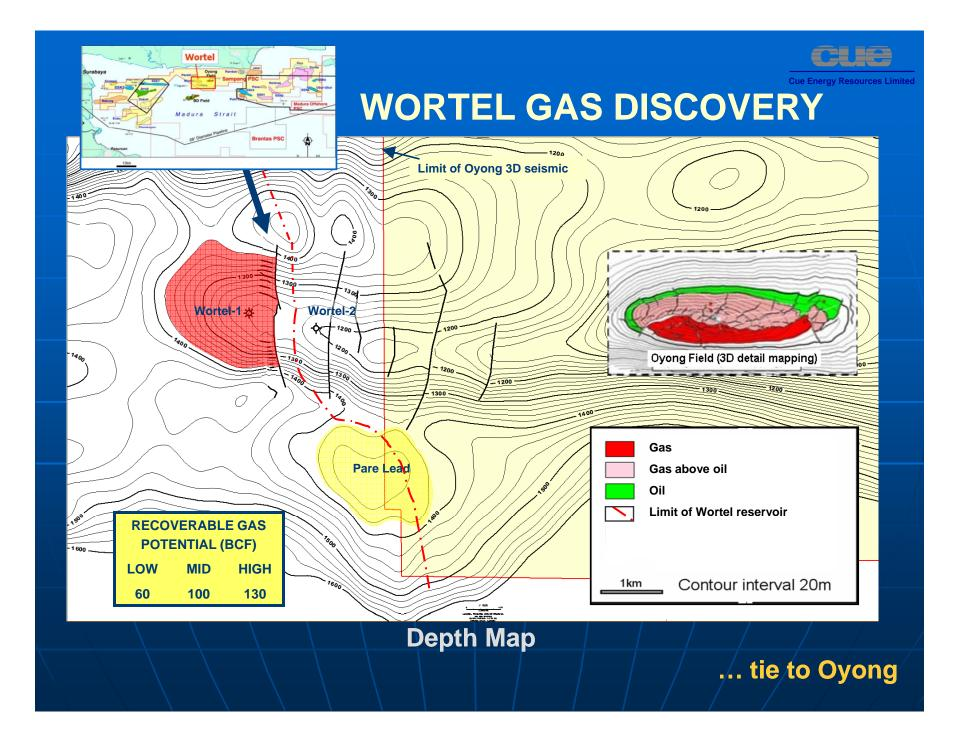
- > Gas development completed
- > First gas October 2009, 50-60 million cfd gas
- > 100 billion cubic feet recoverable in mid case

#### <u>COST</u>

- Capital cost ~ USD210 million gross
- Cue share ~ USD31.5 million

Source: Santos Ltd





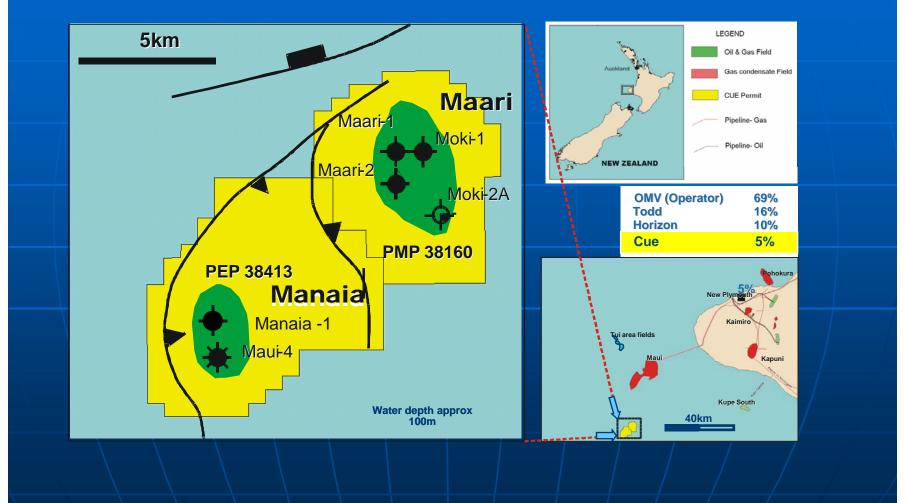


### WORTEL GAS DISCOVERY

- > 140 metre gas column above gas/water contact
- Reservoir younger than at Oyong
- Tie back to Oyong
- Plan of development submitted to government
- ➢ First gas 3Q 2011
- > Estimated CAPEX US\$100 million
- > Cue share US\$15 million



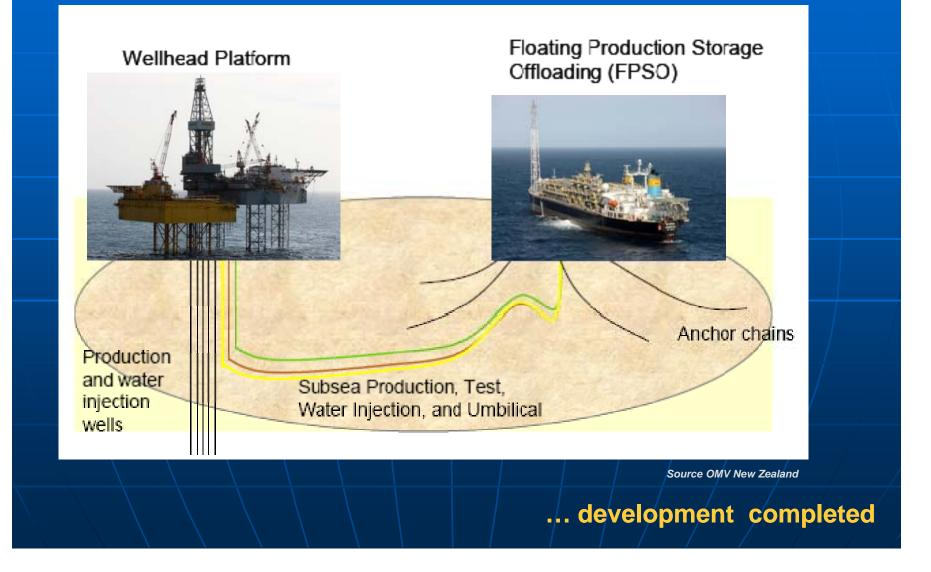
### NEW ZEALAND MAARI OIL FIELD

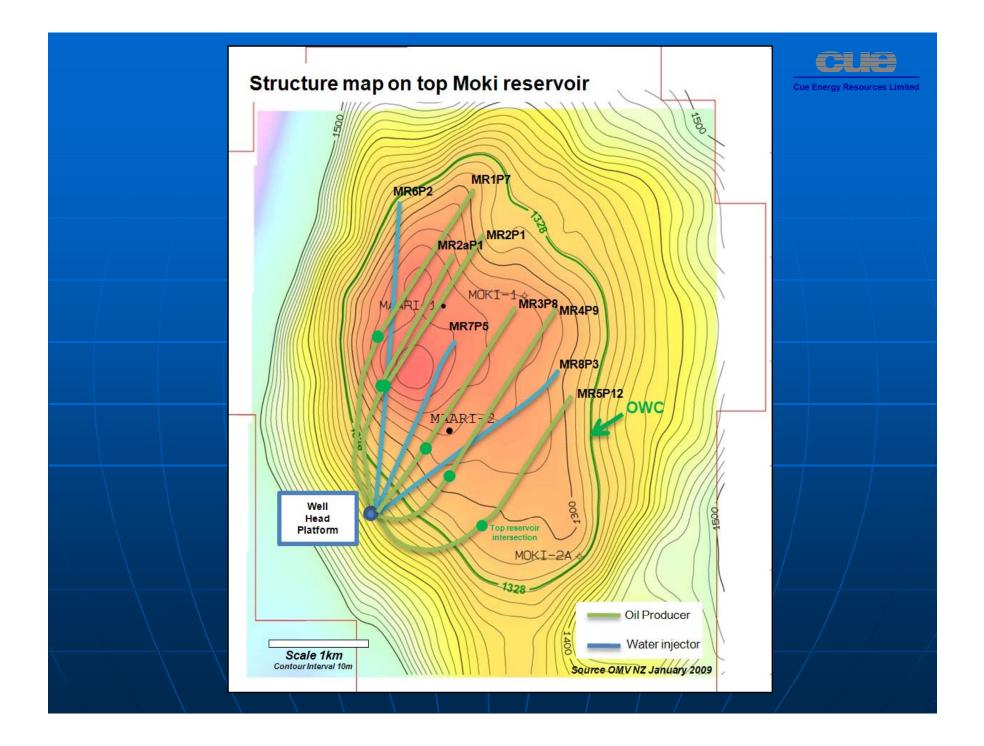


... upside potential in Maari & Manaia



## **MAARI DEVELOPMENT SCHEME**







## **MAARI OIL DEVELOPMENT**

- Platform, FPSO installed, Development drilling completed
- First oil 1Q 2009
- Initial rate ~ 35,000 bopd
  - Cue share ~ 1,750 bopd

Moki P<sub>50</sub> oil reserves ~ 50 million barrels
Cue share ~ 2.5 million barrels
(area upside ~ 20+ mmbbls)

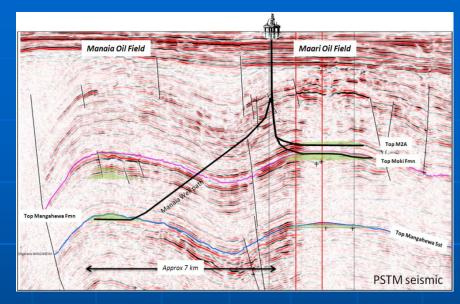
Capital cost ~ US\$660 million gross
Cue share ~ US\$33 million
Project loan facility US\$20 million

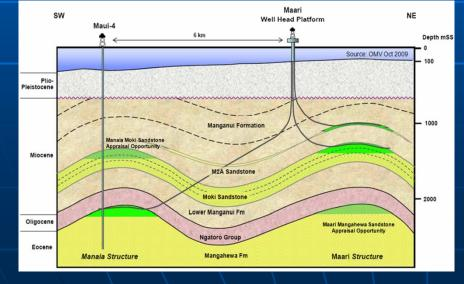
... substantial oil production increase

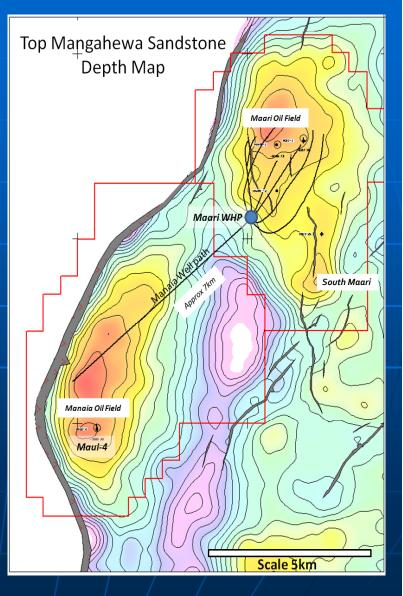


## **Maari and Manaia oilfields**



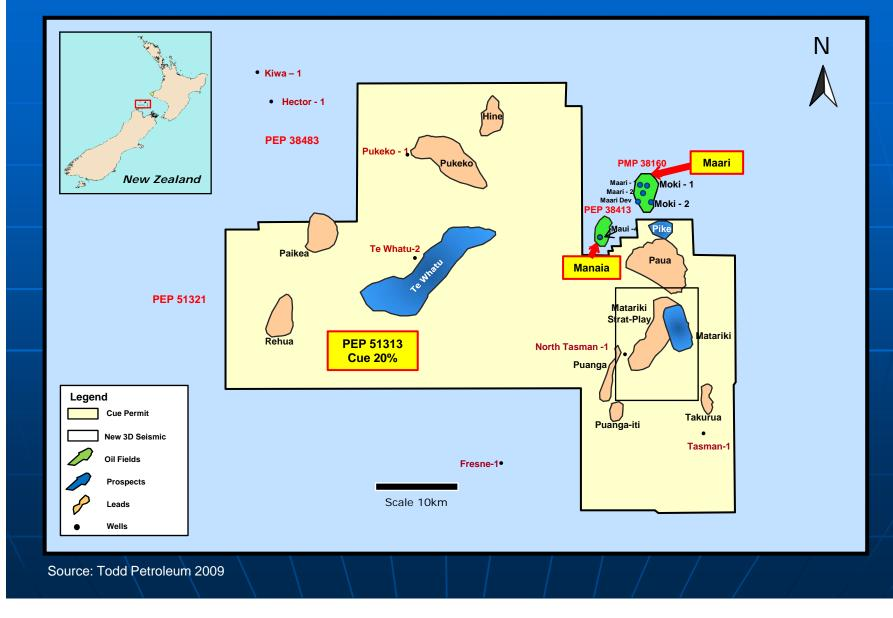


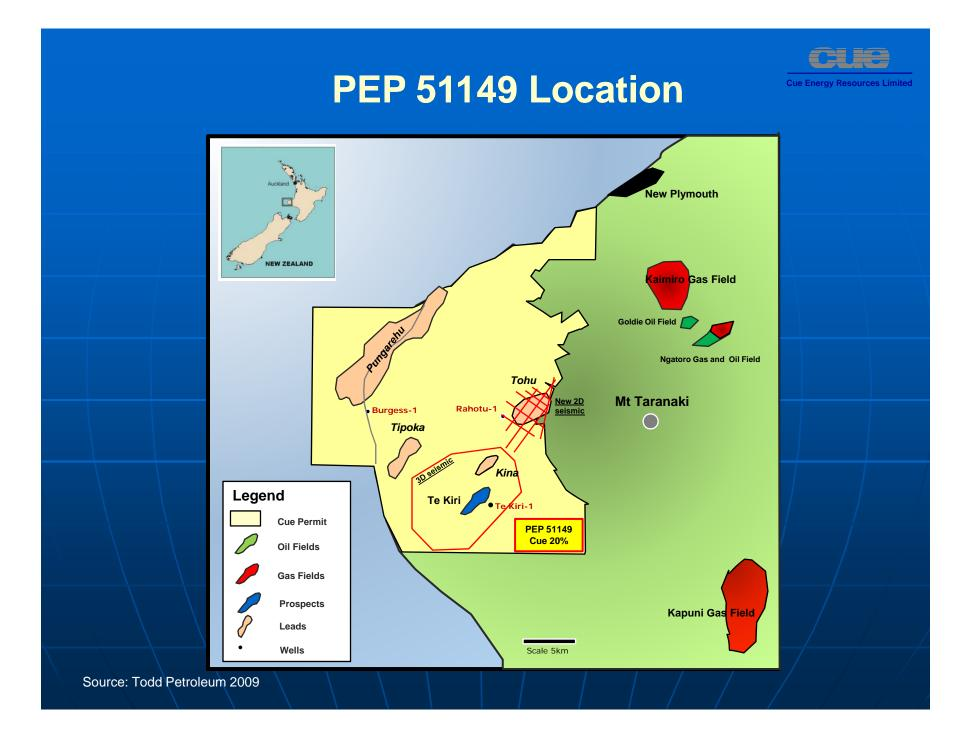


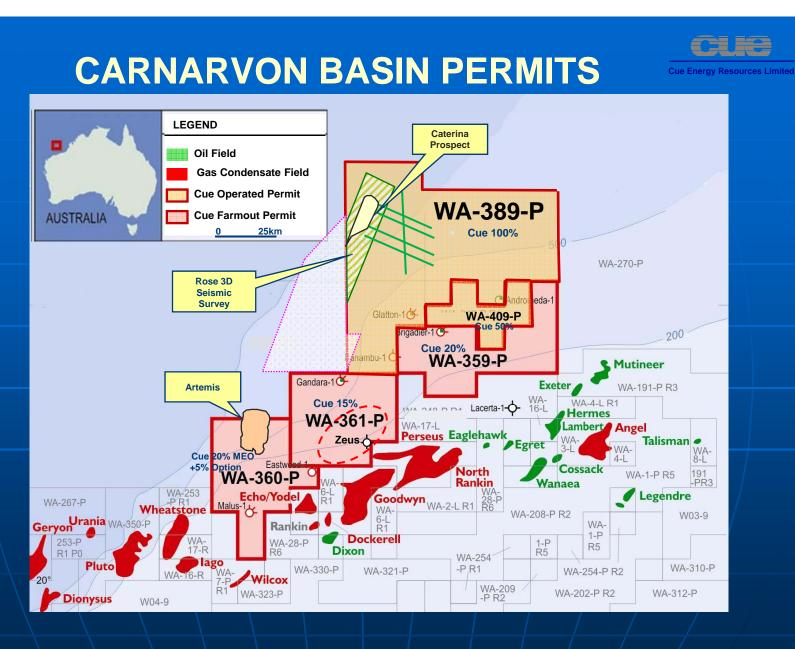




## **PEP 51313 Location**





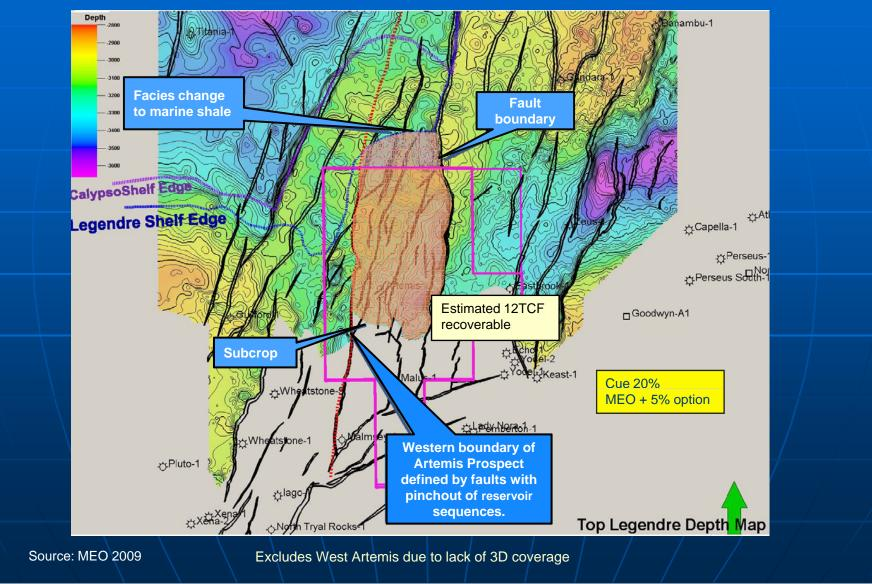


### ... adjacent to large fields



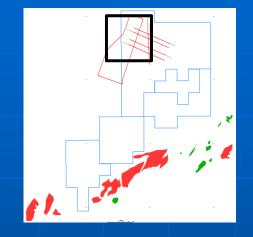
**Cue Energy Resources Limited** 

### WA-360-P: ARTEMIS PROSPECT



### **WA-389-P: Caterina Prospect**



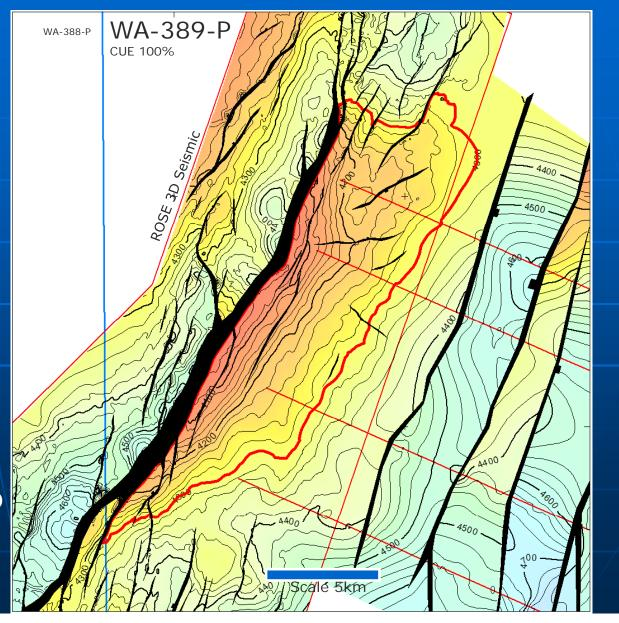


Near Top Mungaroo -Depth Map



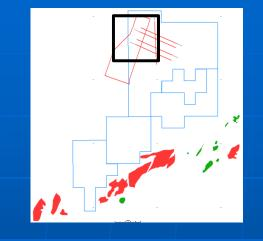
Potential Recoverable Volume (One 30m sand) P50 – 4 TCF

 Potential for stacked sands



### **WA-389-P: Caterina Prospect**

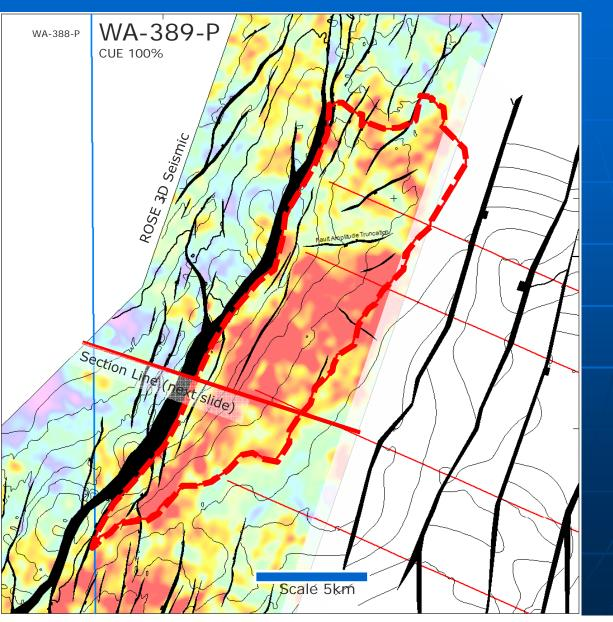




### Near Top Mungaroo -Far Amplitude Map

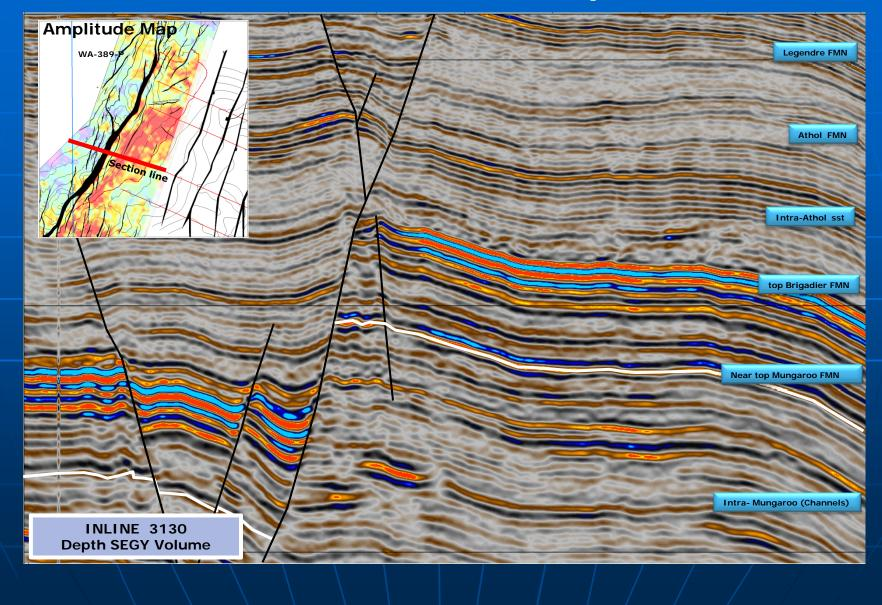


4300mSS closing contour



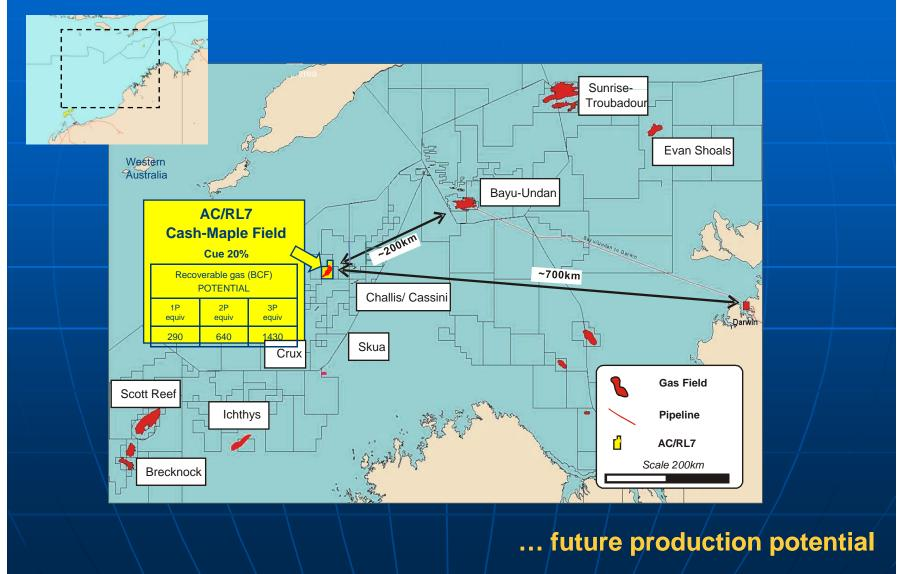


### **WA-389-P: Caterina Prospect**





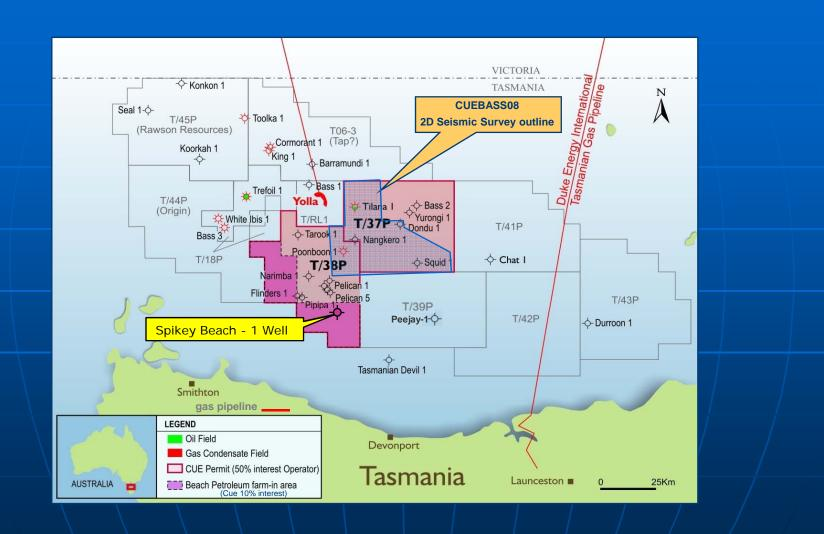
### **AC/RL7 ASHMORE CARTIER**





### T/37P + T/38P BASS BASIN PERMITS

Cue Energy Resources Limited



### ... focus of renewed industry interest



# SUMMARY WHY INVEST IN CUE

Balanced portfolio Large increase in oil production Gas production Appraisal drilling Exploration drilling Quality exploration acreage Large gas upside

# **X IT'S ALL ABOUT PERFORMANCE**